

CUSTOM SHAPE LightPanel SYSTEM

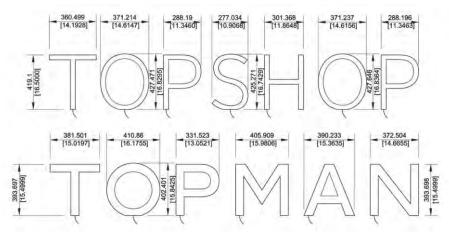
The CUSTOM SHAPE LightPanel can accommodate any 2D shape including ovals, diamonds, triangles, channel letters, and logos.

Available in all color temperatures, colors, and combinations including our Color LightPanel System our Color Tuning LightPanel System, and Crystal LightPanel configuration (Dual Side Illumination).





*AutoCAD for custom shapes drawings are provided by designers. If AutoCAD drawings are not available, our team can help with customization.



The CUSTOM SHAPE LightPanel allows designers to back light custom shapes in a number of applications:



Branding



Logos and Signage



Custom Fixtures



Custom Art Display



Hospitality



Retail



Healthcare



Bars



Restaurants



Spas



Commercial Interior



Wayfinding

General Specifications

LIGHT WEB TECHNOLOGY™:

3D etched patterns to evenly distribute light throughout the panel. Patterns available are GRID, DOT and MICRODOT™

MAXIMUM SIZE:

120" x 80" (consult with eos specialist for recommendations with oversize panels)

MINIMUM SIZE:

1" X 2" (Ideal for Cove and Accent Lighting)

THICKNESS:

1/4"-1/2"

*Thickness is determined by panel shape, size and color temperature.

LONG LIFE:

Over 50,000 hours = Nearly 12 years based on 12 hours a day. Once installed, the LightPanel System is virtually maintenance free.

POWER OPTIONS:

24VDC Standard and 24VDC High Power, 12VDC Available upon request

DRIVER INPUT VOLTAGE:

100V TO 480V

WATTAGE:

4.3 W/Ft . -24V Standard Power (Optional: 12V)

5 W/ Ft. - 24V - High Power *ask eos specialist for information on RGB, RGBW and Color Tuning options.

DIMMABLE:

The system is dimmable to <10% when matched with Dimmable Power Supplies

LEDs:

ANSI Binned LEDs from Tier 1 Suppliers LED CRI > 80, 95+ Premium option LED CRT - 1800K - 7500K

WIRE GAUGE:

20GA Wiring for White and Color Tuning Panels, 24GA for Color

HOSPITAL AND MRI SAFE:

The system contains non-ferrous materials, making the LightPanel safe for MRI suites. The LightPanel Power supply must be installed remotely, up to 30 feet from the application.

SERVICE AND INSTALLATION:

The LightPanel is field serviceable, typically LEDs can be replaced in the field. The LightPanel System can be predrilled by our production team with customer's specifications.

IP RATNG:

Indoor Rated

Optional **Specifications**



USB COMPATIBLE:

* Max. Size 40" X 40" (wattage permitting)



COMPATIBLE POWER SUPPLIES:

- 0-10V dimming DMX/DALI
- Electronic low voltage (ELV)
- · Remote control plug-in
- Inline plug-in



COLOR TEMPERATURES:

- 1800K 2400K 2700K 3000K
- 3500K 4000K 5000K 6000K*
- **6500K** 7500K UV (Ultraviolet)

*formerly 5300K

Bolded colors are commonly available in stock.



MULTIPLE PANEL MOUNTING OPTIONS:

- Z-Profiles
 Stand Offs
- Aircraft Cable Mounts
 Pre-Drilled holes by factory
- Panels are drillable on site* (use only eos suggested method in brochure)



APPROVALS AND CERTIFICATIONS:

The LightPanel System is UL listed for Architectural applications and UL recognized for signage. All power supplies are UL / ETL listed.







Aus CE ROHS

https://eoslight.com/user-guide/

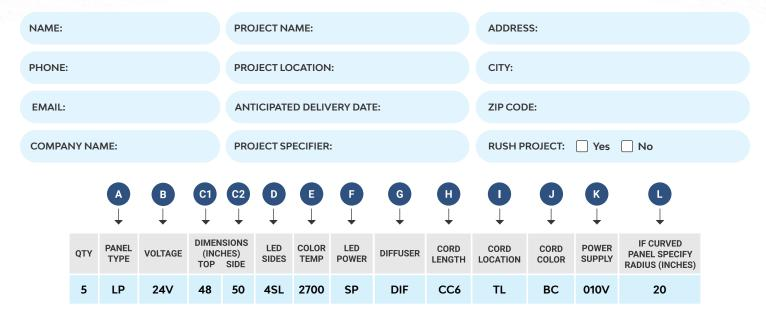


DOWNLOAD OUR **USER GUIDE FOR WIRING &** INSTALLATION INSTRUCTIONS





Product Specification Ordering Form



A PANEL TYPE

LP - BASIC

Lightpanel (use For Curved Panel As Well)

LF - FRAMED

Lightpanel With C Channel 7/16" Lightpanel With J1 Channel 1/4" Lightpanel With J2 Channel 5/16"

CP - CRYSTAL

Lightpanel

CF - CRYSTAL FRAMED

Lightpanel With C Channel 7/16"

WP-OUTDOOR

Lightpanel - Damp Location

AM - ARCHITECTURAL MILLWORK

Lightpanel

B VOLTAGE

24V - 24V (Standard) **12V** - 12V (Optional)

C DIMENSIONS

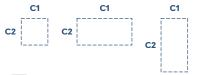
(Generated by Client)

C1- Top Dimension

C2- Side Dimension

*For custom shapes, please provide:

- **Longest Outside Dimensions**
- Drawing



D LED SIDES

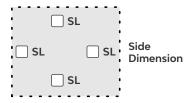
1SL - One Side

2SL - Two Sides

3SL - Three Sides

4SL - Four Sides

Top Dimension



*Please note, the longest length is typically the LED side when selecting 1SL or 2SL

E COLOR TEMP

1800 - 1800K	6500 - 6500K
2400 - 2400K	7500 - 7500K
2700 - 2700K	UV - Ultraviolet
3000 - 3000K	RGB - Color Changing
3500 - 3500K	RGBW - Color Changing
4000 - 4000K	+ White (6000K, 4000K,
5000 - 5000K	2700K)
6000 - 6000K	CT- Color Tuning
	(2400K to 6000K)

F LED POWER

SP- Standard Power PSP- Premium Standard Power (95+ CRI) PHP- Premium High Power (95+ CRI)

G OPTIONAL 2MM DIFFUSION OPAL

NO - ND

H POWER CORD LENGTH

SC - Standard -9.8 ft. CC_ - Custom Length _

POWER CORD EXIT

TL - Top Left Corner **BL** - Bottom Left Corne TR- Top Right Corner **BR** - Bottom Right Corner **STL** - Side Top Left Corner SBL - Side Bottom Left Corner SBR - Side Bottom Right Corner **STR** - Side Top Right Corner

J POWER CORD COLOR

BC - Black WC - White

K POWER SUPPLY INFO

010V - 010V Dimmable Hardwire

- Electronic Low Voltage Dimmable Hardwire

DMX - DMX /DALI

- Plug In, DC Jack

- Dimmable Plug in w/ remote









PROJECT LOCATION:

Please fill out the form



1. What is the Application the panels will be used for? E.g.: Hospitality, Retail, Signage Etc.

2. What are the LightPanels backlighting? E.g.: Stone, Graphic, Glass, Acrylic Etc.

3. Will the LightPanels be installed adjacent to one another?

Yes No

If Yes, Please Provide Drawing of Panel Layout

4. Will the LightPanels be powered individually (1:1) or would you like to connect Multiple LightPanels to a single driver?

5. Are there any installation details to review?

5. Is there an existing Dimming or Lighting Control System? If so, please provide Representative with information of the Control system (specs, manufacturer, etc.)

Additional information:

