

# **GRAPHIX MEDIA FRAME**

The **GRAPHIX MEDIA FRAME** is an easy to use Snap Frame System that accommodates small to medium scale graphics, promotional signage, and backlit materials in a 3/4" thick frame (edge & face)

With our GRAPHIX MEDIA FRAME, small to medium sized media graphics (up to 120"x 60") are typically printed on a DURATRANS film and backlit by evenly distributed light for beautiful displays that promote any artwork in a thin profile

The GRAPHIX MEDIA FRAME may be used for a variety of applications that include:



**GRAPHIX MEDIA FRAME PRODUCT PHOTO** 



Residential



Restaurants











Hospitality

Retail

Healthcare





**Custom Art Displays** 





Commercial Interior

Signage



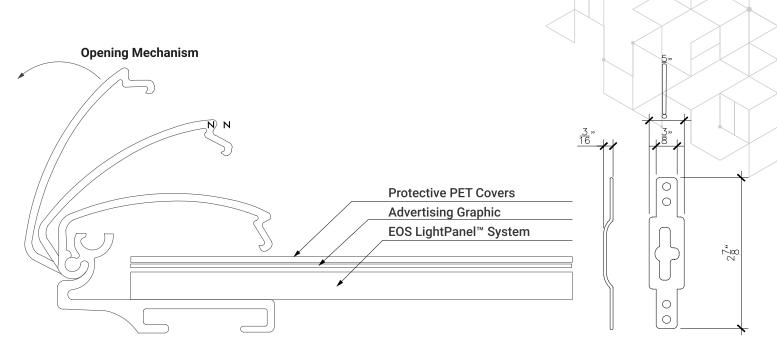




**GRAPHIX MEDIA FRAME CORNER** FRONT DETAIL

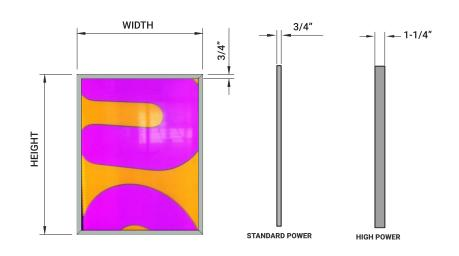




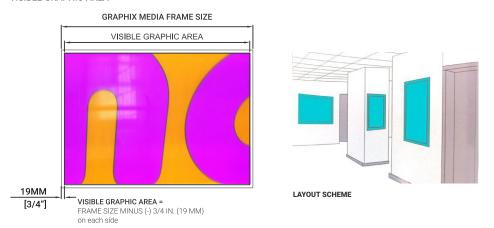


#### **GRAPHIX MEDIA FRAME CROSS SECTION**

#### STANDARD KEYHOLE SURFACE MOUNT



VISIBLE GRAPHIC AREA







### General Specifications

#### LIGHT WEB TECHNOLOGY™:

3D etched patterns to evenly distribute light throughout the panel. Patterns available are GRID, DOT and MICRODOT $^{\mathsf{TM}}$ 

#### THICKNESS:

#### MAXIMUM SIZE AND PROPORTIONS:

120" x 60"

#### MINIMUM SIZE:

6" x 6"

#### POWER OPTIONS:

24VDC Standard and 24VDC High Power

#### DRIVER INPUT VOLTAGE:

100V TO 480V

#### LONG LIFE:

Over 50,000 hours = Nearly 12 years based on 12 hours a day. Once installed, the LightPanel System is virtually maintenance free.

#### WATTAGE:

4.3 W/Ft . -24V Standard Power (Optional: 12V) 5 W/ Ft. - 24V - High Power \*ask eos specialist for information on RGB, RGBW and Color Tuning options.

#### DIMMABLE:

The system is dimmable to <10% when matched with Dimmable Power Supplies

#### LEDs:

ANSI Binned LEDs from Tier 1 Suppliers LED CRI > 80, 95+ Premium option LED CRT - 1800K - 7500K, RGBW, RGB, Tunable, UV

#### WIRE GAUGE:

20GA Wiring for White and Color Tuning Panels, 24GA for Color

#### IP RATING:

Graphix Media Frames are Indoor Rated.

#### SERVICE AND INSTALLATION:

The Graphix MediaFrame comes with standard keyhole surface mounts, optional suspension mounts are also available.

### Optional **Specifications**



#### **COMPATIBLE POWER SUPPLIES:**

- 0-10V dimming DMX/DALI
- Electronic low voltage (ELV)
- RF Dimmable Plug In
- · Inline Dimmable Plug-In



#### **OUTPUT OPTIONS:**

24V Standard Power or 24V High Power available. 12V available upon request



#### **COLOR TEMPERATURES:**

- 1800K 2400K 2700K 3000K
- 3500K 4000K 5000K
- · 6000K · 6500K · 7500K
- UV (Ultraviolet) RGB, RGBW and Color Tuning options available

\*formerly 5300K

**Bolded** colors are commonly available in stock.



#### **APPROVALS AND CERTIFICATIONS:**

The System is UL listed for Architectural applications and UL recognized for signage. All power supplies are UL/ETL listed.







Sus CE ROHS

https://eoslight.com/user-guide/



DOWNLOAD OUR **USER GUIDE FOR WIRING &** INSTALLATION INSTRUCTIONS



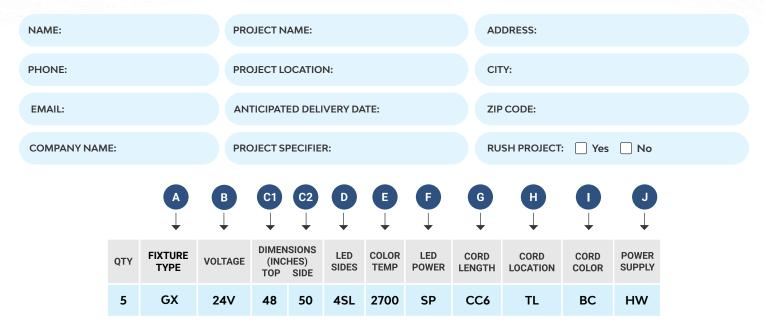








## **Product Specification Ordering Form**



#### A FIXTURE TYPE

**GX - GRAPHIX** Media Frame

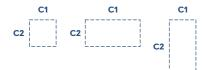
#### **B** VOLTAGE

24V - 24V (Standard) **12V** - 12V (Optional)

#### **C** DIMENSIONS

(Generated by Client) C1- Top Dimension

**C2**- Side Dimension



#### D LED SIDES

1SL - One Side 2SL - Two Sides

3SL - Three Sides

4SL - Four Sides

#### **Top Dimension**

SL Side SL · **Dimension** SL

\*Please note, the longest length is typically the LED side when selecting 1SL or 2SL

#### **E** COLOR TEMP

**6000** - 6000K

**6500** - 6500K **1800** - 1800K **2400** - 2400K 7500 - 7500K **2700** - 2700K **UV** - Ultraviolet **3000** - 3000K **RGB** - Color Changing **3500** - 3500K **RGBW** - Color Changing 4000-4000K + White (6000K, 4000K, **5000** - 5000K 2700K)

> CT- Color Tunina (2400K to 6000K)

#### F LED POWER

**SP-** Standard Power PSP- Premium Standard Power (95+ CRI) **HP-** High Power PHP- Premium High Power (95+ CRI)

#### G POWER CORD LENGTH

SC - Standard -9.8 ft. CC\_ - Custom Length \_\_\_\_ ft

#### H POWER CORD EXIT

TL - Top Left Corner BL - Bottom Left Corner **BR** - Bottom Right Corner TR- Top Right Corner **STL** - Side Top Left Corner SBL - Side Bottom Left Corner **STR** - Side Top Right Corner SBR - Side Bottom Right Corner

#### POWER CORD COLOR

BC - Black WC - White

#### J POWER SUPPLY INFO

010V - 010V Dimmable Hardwire

- Electronic Low Voltage Dimmable Hardwire

DMX - DMX /DALI PI - Plug In, DC Jack

DPI - Dimmable Plug in w/ remote

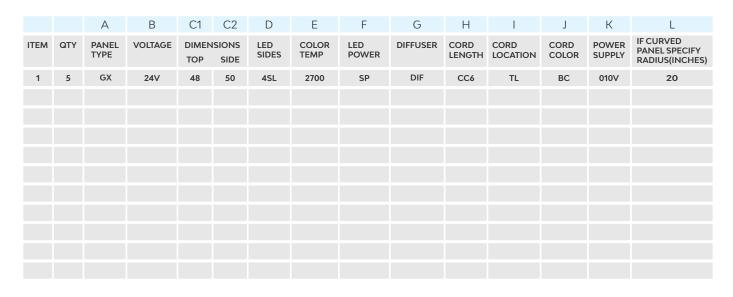
- Non-Dimmable Hardwired





PROJECT LOCATION:

## Please fill out the form



1. What is the Application the panels will be used for? E.g.: Hospitality, Retail, Signage Etc.

2. What are the LightPanels backlighting? E.g.: Stone, Graphic, Glass, Acrylic Etc.

3. Will the LightPanels be installed adjacent to one another?

Yes No

If Yes, Please Provide Drawing of Panel Layout

4. Will the LightPanels be powered individually (1:1) or would you like to connect Multiple LightPanels to a single driver?

5. Are there any installation details to review?

5. Is there an existing Dimming or Lighting Control System? If so, please provide Representative with information of the Control system (specs, manufacturer, etc.)

Additional information:

